

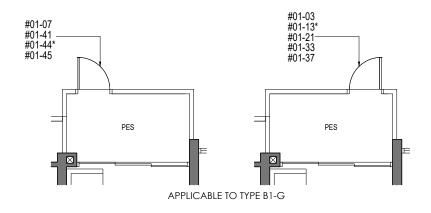
# 2 - BEDROOM (BASIC)

### **TYPE B1**

49 Sqm | 527 Sqft INCLUSIVE OF 4 SQM BALCONY

TOWER 52	TOWER 62
#02-03 TO #08-03	#02-33 TO #16-33
#02-07 TO #08-07	#02-37 TO #16-37

TOWER 64 <u>TOWER 56</u> #02-13\* TO #08-13\* #02-41 TO #16-41 #02-44\* TO #16-44\* #02-45 TO #16-45 TOWER 58 #02-21 TO #08-21



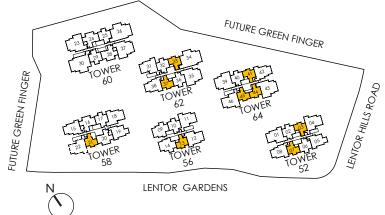
# **TYPE B1-G**

49 Sqm | 527 Sqft INCLUSIVE OF 4 SQM PES

TOWER 52	<u>TOWER 62</u>
#01-03	#01-33
#01-07	#01-37
TOWER 56	TOWER 64
#01-13*	#01-41
TOWER 58	#01-44*
#01-21	#01-45

\* MIRROR IMAGE





All plans are subjected to amendments as may be approved by the relevant authorities. Floor areas are approximate measurements and are subjected to final survey. All Aircon ledge are non-strata. BP Approval No. A1709-00005-2023-BP01 dated 31/01/2024

#### LEGEND (where applicable) :

F - Fridge	WD - Washer Dryer
P - Pantry	DB - Distribution Board
O - Oven	ST - Store

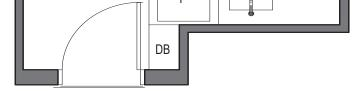
IH - Induction Hob



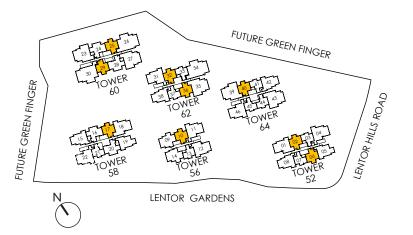
# 2 - BEDROOM (STANDARD)

# **TYPE B2 (Showflat)** 61 Sqm | 657 Sqft

TYPE B2 (Showfle         61 Sqm   657 Sq         INCLUSIVE OF 5 SQM BALCO         TOWER 52         #02-02* TO #08-02*         #02-06* TO #08-06*         TOWER 56         #02-10 TO #08-10         TOWER 58         #02-17 TO #08-17	ft <sub>NY</sub> <u>TOWER 60</u> #02-25 TO #16-25	#01-36*	PES	#01-02* #01-06 #01-10 #01-17 #01-25 #01-32* #01-40* PES PES APPLICABLE TO TYPE B2-G	PES
TYPE B2-G         61 Sqm   657 Sc         INCLUSIVE OF 5 SQM PES         TOWER 52         #01-02*         #01-06*         TOWER 56         #01-10         TOWER 58         #01-17         * MIRROR IMAGE	TOWER 60 #01-25 #01-29 TOWER 62 #01-32* #01-36* TOWER 64 #01-40*	A/C LEDGE (NON-STRATA) BEDROOM 2		BALCONY	RC LEDGE ABOVE
			P ST	DINING KITCHEN	MASTER BATH



F



All plans are subjected to amendments as may be approved by the relevant authorities. Floor areas are approximate measurements and are subjected to final survey. All Aircon ledge are non-strata. BP Approval No. A1709-00005-2023-BP01 dated 31/01/2024

#### LEGEND (where applicable) :

F - Fridge	WD - Washer Dryer
P - Pantry	DB - Distribution Board
O - Oven	ST - Store

IH - Induction Hob



## 3 - BEDROOM (BASIC)

### **TYPE C1**

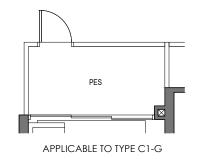
73 Sqm | 786 Sqft INCLUSIVE OF 5 SQM BALCONY

TOWER 58	TOWER 60
#02-16 TO #08-16	#02-24 TO #16-24
#02-20 TO #08-20	#02-28 TO #16-28

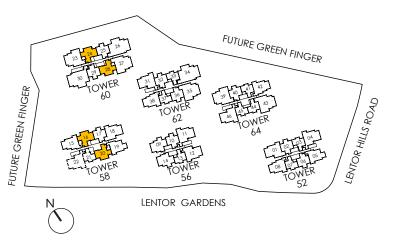
### **TYPE C1-G**

73 Sqm | 786 Sqft INCLUSIVE OF 5 SQM PES

TOWER 58	TOWER 60
#01-16	#01-24
#01-20	#01-28







All plans are subjected to amendments as may be approved by the relevant authorities. Floor areas are approximate measurements and are subjected to final survey. All Aircon ledge are non-strata. BP Approval No. A1709-00005-2023-BP01 dated 31/01/2024

#### LEGEND (where applicable) :

F - Fridge	WD - Washer Dryer
P - Pantry	DB - Distribution Board
O-Oven	ST - Store

IH - Induction Hob



# 3 - BEDROOM (BASIC)

### **TYPE C2**

76 Sqm | 818 Sqft INCLUSIVE OF 5 SQM BALCONY

TOWER 58 TOWER 52 #02-05 TO #08-05

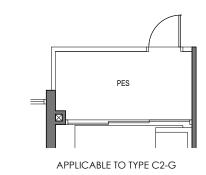
#02-19 TO #16-19

### **TYPE C2-G**

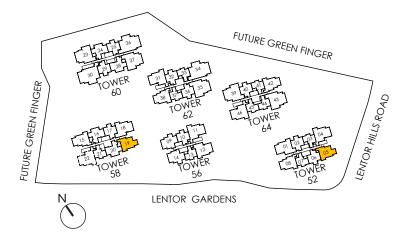
76 Sqm | 818 Sqft INCLUSIVE OF 5 SQM PES

<u>TOWER 52</u> #01-05

<u>TOWER 58</u> #01-19







All plans are subjected to amendments as may be approved by the relevant authorities. Floor areas are approximate measurements and are subjected to final survey. All Aircon ledge are non-strata. BP Approval No. A1709-00005-2023-BP01 dated 31/01/2024

#### LEGEND (where applicable) :

F - Fridge	WD - Washer Dryer
P - Pantry	DB - Distribution Board
O-Oven	ST - Store

IH - Induction Hob



### **TYPE C3**

80 Sqm | 861 Sqft

#### TOWER 56

#02-09 TO #08-09 #02-14\* TO #08-14\*

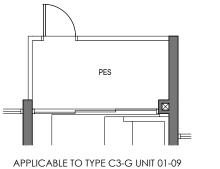
### TYPE C3-G

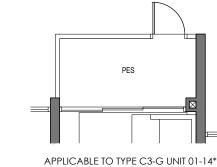
80 Sqm | 861 Sqft INCLUSIVE OF 5 SQM PES

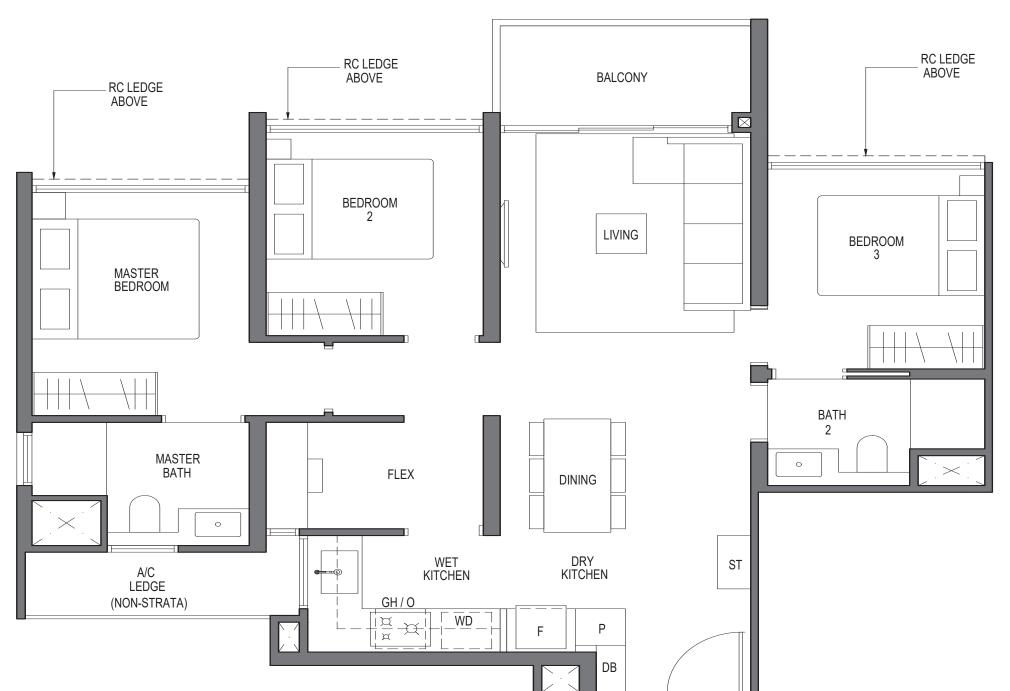
#### TOWER 56

#01-09 #01-14\*

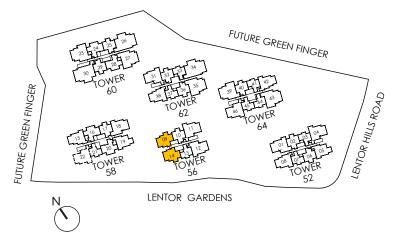
#### \* MIRROR IMAGE











All plans are subjected to amendments as may be approved by the relevant authorities. Floor areas are approximate measurements and are subjected to final survey. All Aircon ledge are non-strata. BP Approval No. A1709-00005-2023-BP01 dated 31/01/2024

F - Fridge	WD - Washer Dryer
P - Pantry	DB - Distribution Board
O-Oven	ST - Store
GH - Gas Hob	



## TYPE C4 (Showflat)

84 Sqm | 904 Sqft INCLUSIVE OF 5 SQM BALCONY

TOWER 62

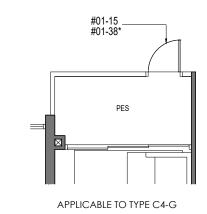
TOWER 58 #02-38\* TO #16-38\* #02-15 TO #08-15

**TYPE C4-G** 84 Sqm | 904 Sqft

INCLUSIVE OF 5 SQM PES

TOWER 58 TOWER 62 #01-38\* #01-15

\* MIRROR IMAGE



RC LEDGE ABOVE RC LEDGE ABOVE BALCONY  $\boxtimes$ BEDROOM 2 BEDROOM LIVING MASTER BEDROOM BATH 2 MASTER BATH FLEX DINING 0  $\times$ 0 A/C LEDGE (NON-STRATA) WET KITCHEN DRY KITCHEN

GH / O

¤ X

Īġ

WD

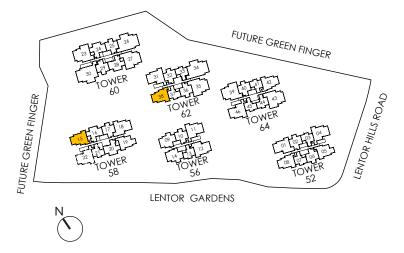
F

Ρ

< <

/





All plans are subjected to amendments as may be approved by the relevant authorities. Floor areas are approximate measurements and are subjected to final survey. All Aircon ledge are non-strata. BP Approval No. A1709-00005-2023-BP01 dated 31/01/2024

F - Fridge	WD - Washer Dryer
P - Pantry	DB - Distribution Board
O-Oven	ST - Store
GH - Gas Hob	



### **TYPE C5**

84 Sqm | 904 Sqft INCLUSIVE OF 5 SQM BALCONY

TOWER 64 TOWER 52 #02-08 TO #08-08

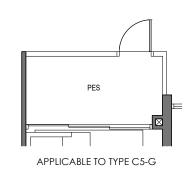
#02-42 TO #16-42

**TYPE C5-G** 

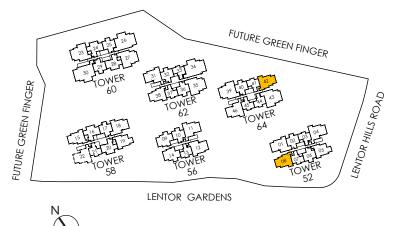
84 Sqm | 904 Sqft INCLUSIVE OF 5 SQM PES

TOWER 52 #01-08

TOWER 64 #01-42







All plans are subjected to amendments as may be approved by the relevant authorities. Floor areas are approximate measurements and are subjected to final survey. All Aircon ledge are non-strata. BP Approval No. A1709-00005-2023-BP01 dated 31/01/2024

F - Fridge	WD - Washer Dryer
P - Pantry	DB - Distribution Board
O-Oven	ST - Store
GH - Gas Hob	



# 3 - BEDROOM (PLUS)

### **TYPE C6**

92 Sqm | 990 Sqft INCLUSIVE OF 5 SQM BALCONY

TOWER 56

#02-12 TO #08-12



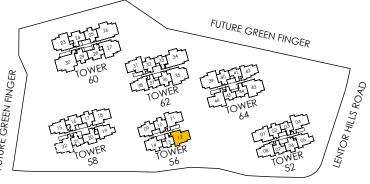
WD

F

Ρ

i ¤\_  $\mathfrak{A}_{\mathrm{I}}^{\mathrm{I}}$ 

īφ



LENTOR GARDENS

All plans are subjected to amendments as may be approved by the relevant authorities. Floor areas are approximate measurements and are subjected to final survey. All Aircon ledge are non-strata. BP Approval No. A1709-00005-2023-BP01 dated 31/01/2024

#### LEGEND (where applicable) :

ST

F - Fridge	WD - Washer Dryer
P - Pantry	DB - Distribution Board
O-Oven	ST - Store
GH - Gas Hob	



# 3 - BEDROOM (PLUS)

### TYPE C7

94 Sqm | 1012 Sqft INCLUSIVE OF 5 SQM BALCONY

TOWER 52	TOWER 58
#02-01 TO #08-01	#02-18* TO #08-18*

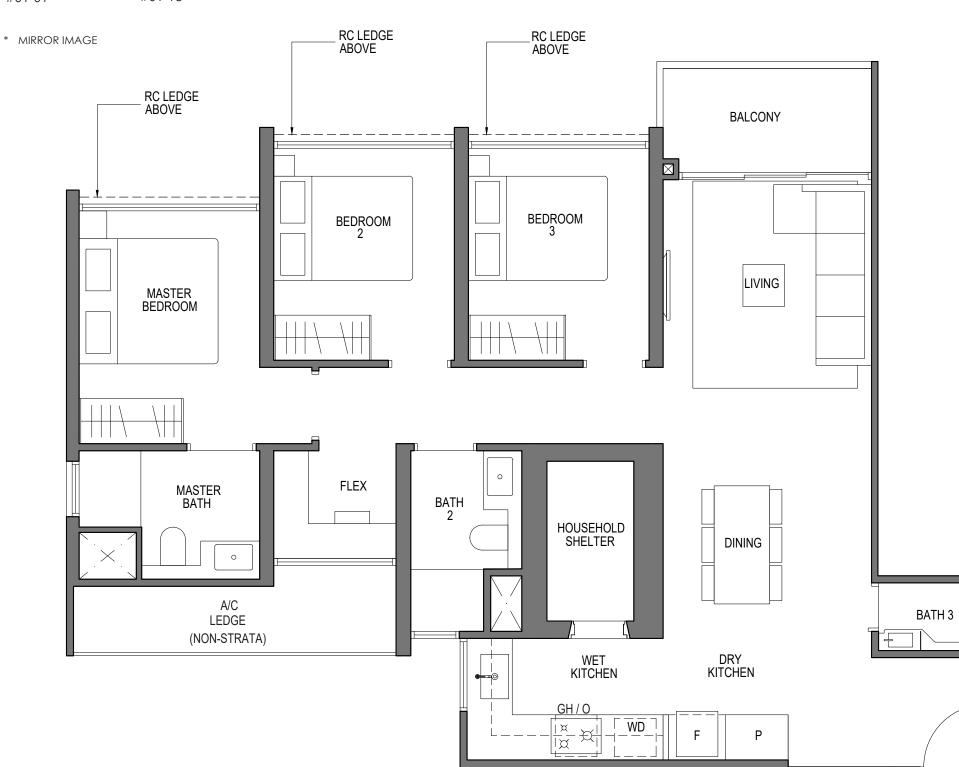
**TYPE C7-G** 94 Sqm | 1012 Sqft

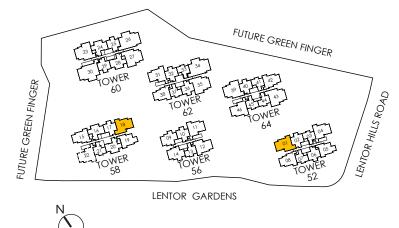
INCLUSIVE OF 5 SQM PES

 TOWER 52
 TOWER 58

 #01-01
 #01-18\*

#01-01 #01-18\* PES PES APPLICABLE TO TYPE C7-G





All plans are subjected to amendments as may be approved by the relevant authorities. Floor areas are approximate measurements and are subjected to final survey. All Aircon ledge are non-strata. BP Approval No. A1709-00005-2023-BP01 dated 31/01/2024

#### LEGEND (where applicable) :

F - Fridge	WD - Washer Dryer
P - Pantry	DB - Distribution Board
O-Oven	ST - Store
GH - Gas Hob	

DB/

ST



# 3 - BEDROOM (PLUS)

### **TYPE C8**

95 Sqm | 1023 Sqft

INCLUSIVE OF 5 SQM BALCONY

TOWER 52	TOWER 62
#02-04 TO #08-04	#02-31* TO #16

#02-31\* TO #16-31\*

TOWER 64 <u>TOWER 56</u> #02-11 TO #08-11 #02-46 TO #16-46

TOWER 58

#04-22 TO #08-22

### **TYPE C8-G**

95 Sqm | 1023 Sqft

INCLUSIVE OF 5 SQM PES



#01-04 #01-11 #01-31\*

 $\boxtimes$ 

APPLICABLE TO TYPE C8-G

PES

#01-46

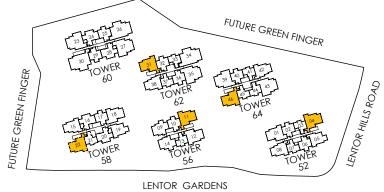
PES

 $\boxtimes$ 



Х

DB/ ST



All plans are subjected to amendments as may be approved by the relevant authorities. Floor areas are approximate measurements and are subjected to final survey. All Aircon ledge are non-strata. BP Approval No. A1709-00005-2023-BP01 dated 31/01/2024

F - Fridge	WD - Washer Dryer
P - Pantry	DB - Distribution Board
O-Oven	ST - Store
GH - Gas Hob	



# 4 - BEDROOM (STANDARD)

### **TYPE D1**

114 Sqm | 1227 Sqft

INCLUSIVE OF 9 SQM BALCONY

TOWER 60 TOWER 64

#02-23 TO #16-23 #02-39 TO #16-39

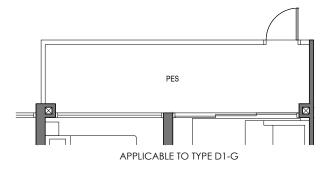
### TYPE D1-G

114 Sqm | 1227 Sqft

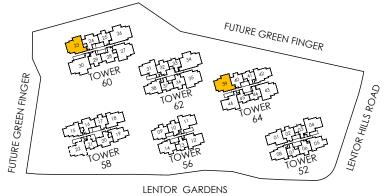
INCLUSIVE OF 9 SQM PES



#01-23







All plans are subjected to amendments as may be approved by the relevant authorities. Floor areas are approximate measurements and are subjected to final survey. All Aircon ledge are non-strata. BP Approval No. A1709-00005-2023-BP01 dated 31/01/2024

F - Fridge	WD - Washer Dryer
P - Pantry	DB - Distribution Board
O-Oven	ST - Store
GH - Gas Hob	



#01-27 #01-43

PES

# 4 - BEDROOM (STANDARD)

## TYPE D2 (Showflat)

114 Sqm | 1227 Sqft INCLUSIVE OF 9 SQM BALCONY

TOWER 62 TOWER 60

#02-35 TO #16-35 #02-27 TO #16-27

TOWER 64

#02-43 TO #16-43

### **TYPE D2-G**

114 Sqm | 1227 Sqft INCLUSIVE OF 9 SQM PES

TOWER 60

#01-27

TOWER 64

#01-43

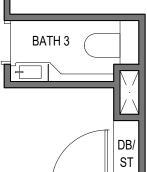


- #01-35

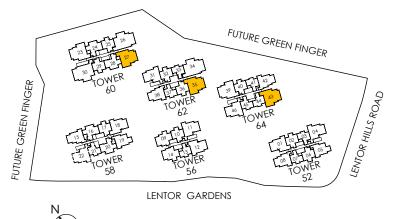
 $\boxtimes$ 

PES

APPLICABLE TO TYPE D2-G







All plans are subjected to amendments as may be approved by the relevant authorities. Floor areas are approximate measurements and are subjected to final survey. All Aircon ledge are non-strata. BP Approval No. A1709-00005-2023-BP01 dated 31/01/2024

F - Fridge	WD - Washer Dryer
P - Pantry	DB - Distribution Board
O - Oven	ST - Store
GH - Gas Hob	



## TYPE E1 (Showflat)

138 Sqm | 1485 Sqft

INCLUSIVE OF 11 SQM BALCONY

TOWER 62

#02-26 TO #16-26 #02-34 TO #16-34

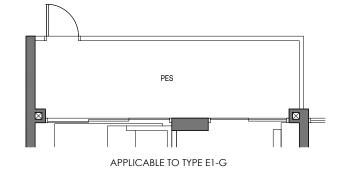
### TYPE E1-G

TOWER 60

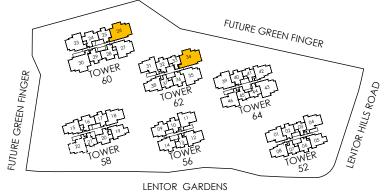
138 Sqm | 1485 Sqft INCLUSIVE OF 11 SQM PES

 TOWER 60
 TOWER 62

 #01-26
 #01-34



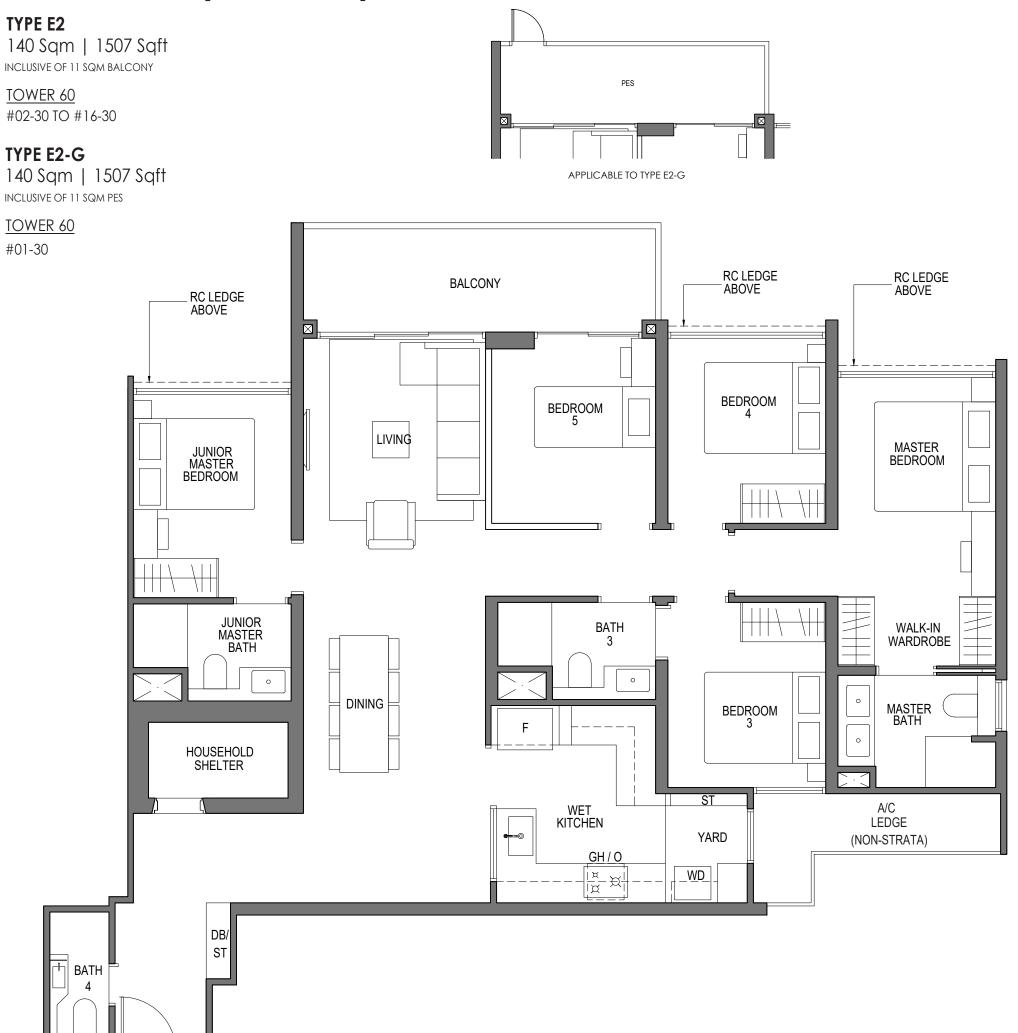




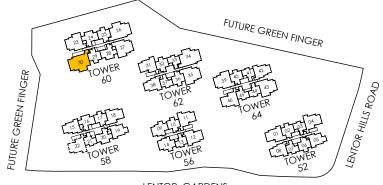
All plans are subjected to amendments as may be approved by the relevant authorities. Floor areas are approximate measurements and are subjected to final survey. All Aircon ledge are non-strata. BP Approval No. A 1709-0005-2023-BP01 dated 31/01/2024

F - Fridge	WD - Washer Dryer
P - Pantry	DB - Distribution Board
O-Oven	ST - Store
GH - Gas Hob	









LENTOR GARDENS

All plans are subjected to amendments as may be approved by the relevant authorities. Floor areas are approximate measurements and are subjected to final survey. All Aircon ledge are non-strata. BP Approval No. A1709-00005-2023-BP01 dated 31/01/2024

F - Fridge	WD - Washer Dryer
P - Pantry	DB - Distribution Board
O-Oven	ST - Store
GH - Gas Hob	